

Digital display laser distance measuring sensor PDA series

Feature description

- Exquisite appearance and light aluminum housing, easy to mount and dismount
- Convenient operation panel with visualized OLED display to complete all function settings fastly
- Small diameter light spot to accurately measure very tiny objects
- Key or remote teach-in to easily set response time for different applications
- Powerful function setting and flexible output way
- Complete shielded desgin, stronger anti-interference perfomance
- IP67 protection degree, able to work in water or dusty environment



•

Model specification

RS-485	PDA-CC50DGR	420mA	PDA-CC50TGI
Specifications			
Measuring range	80500mm	Temperature drift	±0.02%F.S./°C
Supply voltage	RS-485:1030VDC; 420mA:1224VDC	Indicator	Power indicator:Green LED;Action indicator:Yellow LED
Consumption power	≤700mW		Alarm indicator:Yellow LED
Load current	200mA	Protection circuit④	Short circuit, reverse polarity, overload protection
Voltage drop	<2.5V	Built-in function(5)	Slave address & Port rate setting;Average setting;Product self-check
Light source	Red laser(650nm);Laser level:Class 2		Analog map settings;Output setting;Restore factory settings
Light spot	Ф2.5mm@500mm		Single point teach;Window teach;Parameter query
Resolution	15um@80mm;500um@500mm	Service environment	Operation temperature:-10+50°C
Linear accuracy①②	RS-485:±0.3%F.S.;420mA:±0.4%F.S.		Storage temperature:-20+70°C
Repeat accuracy(1)(2)(3)	30um@80mm;250um@250mm;1000um@500mm		Ambient temperature:3585%RH(No condensation)
Output1	RS-485(Support Modbus protocol)	Anti ambient light	Incandescent light: < 3,000lux
	420mA(Load resistance < 390Ω)	Protection degree	IP67
Output2	PUSH-PULL/NPN/PNP And NO/NC Settable	Material	Housing:Aluminum;Lens cover:PMMA;Display panel:PC
Distance setting	RS-485:Keypress/RS-485 setting	Vibration resistance	1055Hz Double amplitude1mm, 2H each in X,Y,Z directions
	420mA:Keypress setting	Impulse resistance	500m/s²(About 50G) 3 times each in X,Y, Z directions
Response time	2ms/16ms/40ms Settable	Connection way	RS-485:2m 5pins PVC cable;420mA:2m 4pins PVC cable
Dimension	65*51*23mm	Accessory	Screw(M4×35mm)×2、Nut×2、 Washer×2、Mounting bracket、Operation manual

Remark:

Display

③Test conditions:Standard data at 23 ± 5 °C ;Supply voltage 24VDC;30 minutes' warmup before test;Sampling period 2ms;Average sampling times 100;Standard sensing object 90% white card ③The statistical data follows the 3σ criteria

(3)Repeat accuracy:23 \pm 5 $^{\circ}\text{C}$ environment,90% reflectivity white card,100 test data results

OLED Display(size:14*10.7mm)

④Slave address, baud rate setting only for RS-485 series

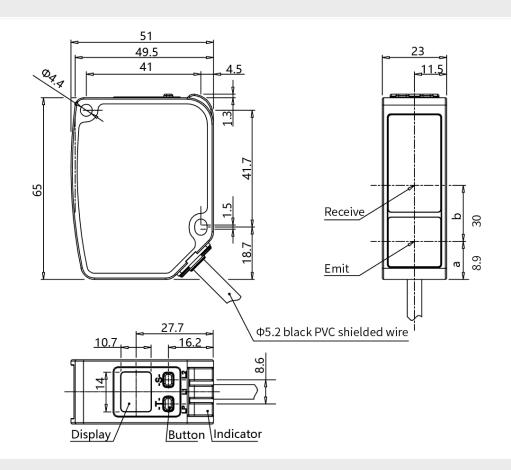
(5)Protecion circuit only for switch output.

6 Product operation steps and precautions in "Operation manual"

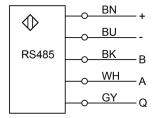


(LANBAO

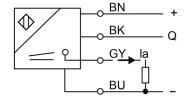
Dimension



Wiring diagram



Serial communication RS-485



Analog output 4...20mA

Remark: The sensors are equipped with shielded cables,Q is the switch output.